2022 STATE OF HOUSELESSNESS ON THE NEIGHBOR ISLANDS:



THE DATA METRICS THAT MATTER

STATE FISCAL YEAR 2022 (JULY 1, 2021 TO JUNE 30, 2022)

(ne	B.T.G. ighbor island totals)	Hawai'i	Maui	Kaua'i	
Total people served	3,638	1,482	1,628	528	
People who moved into permanent housing	1019	477	443	99	
Exit rate to permanent housing	49%	54%	45%	43%	
Average length of stay in emergency shelter (in days)	155	91	196	144	
Successfully remained housed for 2+ years	87%	90%	83%	87 %	

THE IMPACT OF HOUSELESSNESS

NEIGHBOR ISLANDS DEMOGRAPHICS



are U.S. Veterans





42% of keiki are 5 years and under



45% have lived in Hawai'i 20+ years



of families are led by a single mother



2%
have lived in Hawaiʻi
under 1 year



families have minor children

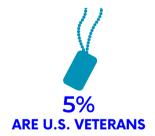
HOUSELESSNESS IN HAWAI'I COUNTY

THE METRICS THAT MATTER, YEAR BY YEAR*

*STATE FISCAL YEAR (JULY 1, 2021 - JUNE 30, 2022)	2022	2021	2020
TOTAL PEOPLE SERVED	1,482	1,515	1,452
PEOPLE WHO MOVED INTO PERMANENT HOUSING	477	478	605
EXIT RATE TO PERMANENT HOUSING	54%	61%	70%
AVERAGE LENGTH OF STAY IN EMERGENCY SHELTER (DAYS)	91	98	89
SUCCESSFULLY REMAINED HOUSED FOR 2+ YEARS	90%	88%	77%

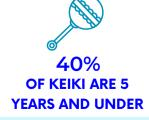
THE IMPACT OF HOUSELESSNESS

HAWAI'I COUNTY AT A GLANCE

















Sources: Bridging the Gap: The Continuum of Care for Hawai'i, Maui and Kaua'i Counties, and Homeless Management Information System FOR MORE INFORMATION, CONTACT:
PAUL NORMANN, CHAIR
COMMUNITY ALLIANCE PARTNERS
PAUL@NEIGHBORHOODPLACE.ORG



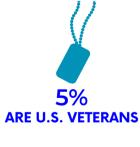
HOUSELESSNESS IN KAUA'I COUNTY

THE METRICS THAT MATTER, YEAR BY YEAR*

*STATE FISCAL YEAR (JULY 1, 2021 - JUNE 30, 2022)	2022	2021	2020
TOTAL PEOPLE SERVED	528	597	497
PEOPLE WHO MOVED INTO PERMANENT HOUSING	99	141	114
EXIT RATE TO PERMANENT HOUSING	43%	36%	30%
AVERAGE LENGTH OF STAY IN EMERGENCY SHELTER (DAYS)	144	47	103
SUCCESSFULLY REMAINED HOUSED FOR 2+ YEARS	87%	85%	92%

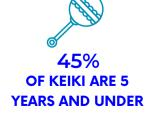
THE IMPACT OF HOUSELESSNESS

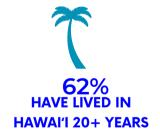
KAUA'I COUNTY AT A GLANCE


















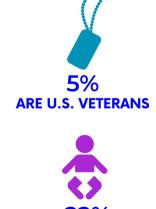
HOUSELESSNESS IN MAUI COUNTY

THE METRICS THAT MATTER, YEAR BY YEAR*

*STATE FISCAL YEAR (JULY 1, 2021 - JUNE 30, 2022)	2022	2021	2020
TOTAL PEOPLE SERVED	1,628	1,486	1,778
PEOPLE WHO MOVED INTO PERMANENT HOUSING	443	449	530
EXIT RATE TO PERMANENT HOUSING	45%	51%	45%
AVERAGE LENGTH OF STAY IN EMERGENCY SHELTER (DAYS)	196	155	80
SUCCESSFULLY REMAINED HOUSED FOR 2+ YEARS	83%	80%	78%

THE IMPACT OF HOUSELESSNESS

MAUI COUNTY AT A GLANCE



ARE CHILDREN



